

## FREESTANDING

THERMOMASSEUR® BATH	\$
TUB	\$

THERMOMASSEUR (TMU)		
Jets	41	
1 heated backrest	included	
1 heated headrest	included	
MiaMulti® Control *	included	
Geysair®	included	
AromaCloud®	N/A	
Illuzio Chromatherapy <b>NEW</b>	\$	
2 <sup>nd</sup> heated backrest (advanced technology)	\$	

TUB (soaker)	
AromaCloud®	N/A
Illuzio Chromatherapy <b>NEW</b>	\$
WarmTouchShell®	\$
DOT control	included with therapy
2 <sup>nd</sup> WarmTouchShell®	\$

FEATURES				
Installation type	Freestanding			
No. of bathers	ŤŤ	Raised headrests	2	
US gallons	68	Integrated waste & overflow	inst. & incl.	
Imp. gallons	57			
WASTE & OVERFLOW				
Chrome, White				
Brass, Brushed Nickel, Polis				

FEATURES		
COLOR		
Standard		
White		
wnite		

OPTIONAL UPCHARGE APPLICABLE		
FINISH		
UltraVelour Matte Finish (White Only)	\$	
ISLAND TUB DRAIN™**		
Island Tub Drain™	\$	



DON'T FORGET THAT THIS MODEL IS AVAILABLE IN WHITE ONLY.

DON'T FORCET TO SPECIFY THE FINISH OF THE INTEGRATED WASTE & OVERFLOW.

\* CONTROL AND FAUCET CANNOT BE INSTALLED ON THE DECK OF THE BATH.

\*\* AN ISLAND TUB DRAIN IS REQUIRED WHEN THERE IS NO ACCESS UNDER THE BATH.



## EVANESCENCE OVAL 7440 NEW 74" X 40" X 28"

## **ACCESSORIES (OPTIONAL)**

CUTTING TEMPLATE # 90000074

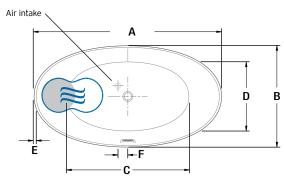
OTHERS

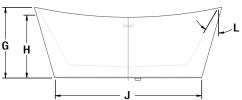
- Faucet must be freestanding or wall-mounted.
- The turbine must be remotely installed.
- Controls cannot be installed on the bath.

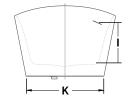
TOTAL PRICE

\$

## FREESTANDING INSTALLATION







LETTER	DESCRIPTION	MEASURE
A	Total length	74"
В	Total width	40"
С	Bathing well length	49 1/2"
D	Bathing well width	27 5/8"
E	Deck width	1 1/4"
F	Center waste to air intake	3 7/8"
G	Total height to headrest	28"
Н	Minimum height to center	24"
Ī	Maximum water level	16"
J	Base length	58"
K	Base width	30 5/8"
L	Slope of backrest	29°

Heated backrest (TMU)

Hot water supply required	Should be 70% of water capacity of tub or greater.
Turbine	Access to the pump must be at least 18" X 22". <b>Standard connection is 20 A. 120 V, 60 hz</b> , dedicated line with a Ground-Fault Circuit Interrupter (GFCI). <b>For any additional option</b> , <b>a second line is needed 15 A. 120 V, 60 hz</b> , dedicated line with a GFCI. Air vent necessary 2" X 4" minimum

The specifications shown indicate the outer edge dimension and the inside bathing capacity dimension measured at air jets' height. The manufacturer accepts a 1/4" [0.64 cm] variance. There are variations on each product and specifications are subject to change as we improve upon our product as required. The dimensions needed for site preparation and structure building will differ. BainUltra® assumes no responsibility for preparatory work done prior to the product being on site.

provincial/state and local building codes and regulations (www.bainultra.com/documentation/documentation).

Approx. shipping weight	260 lbs
Turbine power	550 W
Air heater	600 W

WARRANTY	
Controls-LED-Geysair*	5 years
Bath & turbine*	20 years

\*Some restrictions apply | www.bainultra.com/warranty



