

THERMOMASSEUR® BATH	\$
TUB	\$

THERMOMASSEUR (TMU)	
Jets	41
1 heated backrest	included
MiaPlus® Control	included
Geysair <sup>®</sup>	included
AromaCloud®*	\$
Illuzio Chromatherapy NEW	\$

TUB (soaker)		
AromaCloud®*	\$	
Illuzio Chromatherapy <b>NEW</b>	\$	
WarmTouchShell®	\$	
DOT control	included with therapy	

FEATURES			
Installation types		Drop-in, Alcove (3 walls) & Ur	ndermount*
No. of bathers	*	Imp. gallons	52
US gallons	62		

OPTIONAL UPCHARGE APPLICABLE			
COLOR			
Standard White Biscuit			
<b>Optional</b> Gray		\$	
CONTROL (TMU ONLY)			
MiaMulti®		\$	
SKIRT	MULTIFIT	SJ-1	
Skirt	\$	\$	
Optional color	\$	\$	
WASTE & OVERFLOW		16" X 35"	
Chrome	Chrome		
White, Biscuit		\$	
Brass		\$	
Brushed nickel, Polished nickel & Oil-rubbed bronze		\$	
TILE FLANGE (specify right or left)			
Ordered with bath, uninstalled		\$	
Factory-installed		\$	



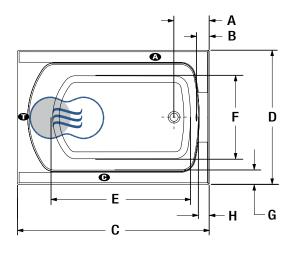
\* THE AROMACLOUD IS NOT AVAILABLE WITH UNDERMOUNT INSTALLATION.

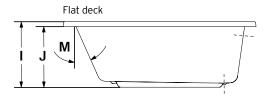


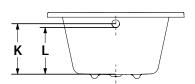
## MERIDIAN 6042 60" X 42" X 21"

ACCESSORIES (OPTIONAL)			
CUTTING TEMPLATE	# 9000006	OTHERS	- Optional tile flange (specify right or left).
		TOTAL PRICE	\$

## ALCOVE/DROP-IN/UNDERMOUNT INSTALLATION







LETTER	DESCRIPTION	MEASURE
Α	Outside edge to center waste	11"
В	Outside edge to overflow	4"
С	Total length	60"
D	Total width	42"
E	Bathing well length	43 5/8"
F	Bathing well width	26 1/4"
G	Deck width	4 1/4"
Н	Deck width at waste end	3 1/2"
I	Height from bottom of tub to top deck	20 1/2"
J	Height from bottom of tub to bottom of lip	19"
K	Height from waste to center of overflow	17''
L	Maximum water level	14 3/8"
M	Slope of backrest	24°

AromaCloud position

Heated backrest (TMU)

• Control position when factory-installed (Mia or Dot)

₩armTouchShell position

Turbine position (TMU)

When tiling flange is added, the AromaCloud will automatically be installed on the opposite side of the flange.

TECHNICAL SPECIFICATIONS		
Hot water supply required	Should be 70% of water capacity of tub or greater.	
Turbine	Access to the pump must be at least 18" X 22". <b>Standard connection is 20 A. 120 V, 60 hz</b> , dedicated line with a Ground-Fault Circuit Interrupter (GFCI). <b>For any additional option</b> , <b>a second line is needed 15 A. 120 V, 60 hz</b> , dedicated line with a GFCI. Air vent necessary: 2" X 4" minimum	

Our products must be installed by certified professionals only and according to our Owner's Manual as well as federal,
provincial/state and local building codes and regulations (www.bainultra.com/documentation/documentation).

The specifications shown indicate the outer edge dimension and the inside bathing capacity dimension measured at air jets' height. The manufacturer accepts a 1/4" [0.64 cm] variance. There are variations on each product and specifications are subject to change as we improve upon our product as required. The dimensions needed for site preparation and structure building will differ. BainUltra® assumes no responsibility for preparatory work done prior to the product being on site.

Approx. shipping weight	126 lbs
Turbine power	550 W
Air heater	600 W

WARRANTY	
Controls-LED-Geysair*	5 years
Bath & turbine*	20 years

<sup>\*</sup>Some restrictions apply | www.bainultra.com/warranty



