PRODUCT SHEET OPALIA 6839 CENTERED ELLIPSE 68" x 39" x 25"



THERMOMASSEUR® BATH	\$
TUB	\$

THERMOMASSEUR (TMU)		
Jets	35	
1 heated backrest	included	
MiaPlus® Control (uninstalled)	included	
Geysair®	included	
AromaCloud®	\$	
Illuzio Chromatherapy NEW	\$	
2 nd heated backrest	\$	

TUB (soaker)	
AromaCloud®	\$
Illuzio Chromatherapy NEW	\$
WarmTouchShell®	\$
DOT control	included with therapy
2 nd WarmTouchShell®	\$

FEATURES			
Installation type	Freestanding		
No. of bather	* *	Imp. gallons	42
US gallons	51	Integrated waste & overflow	inst. & incl.
INTEGRATED WASTE & OVERFLOW			
Chrome, White			
Brass, Brushed Nickel, Polisl	hed Nickel		

FEATURES	
COLOR	
Standard white	

OPTIONAL UPCHARGE APPLICABLE		
FINISH		
UltraVelour Matte Finish (White Only)	\$	
CONTROL (TMU ONLY)		
MiaMulti®(uninstalled)	\$	
ISLAND TUB DRAIN [™] *		
Island Tub Drain™	\$	

DON'T FORGET THAT THIS MODEL IS AVAILABLE IN WHITE ONLY. DON'T FORGET TO SPECIFY THE FINISH OF THE INTEGRATED WASTE & OVERFLOW. * AN ISLAND TUB DRAIN IS REQUIRED WHEN THERE IS NO ACCESS UNDER THE BATH.



1 800 463.2187 **()** info@bainultra.com

From 8 a.m. to 8 p.m. Monday to Thursday (EST)
 From 8 a.m. to 5 p.m. on Friday (EST)

OPALIA 6839 CENTERED ELLIPSE 68" X 39" X 25"

CUTTING TEMPLATE

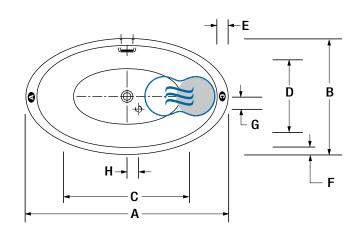
#90000073

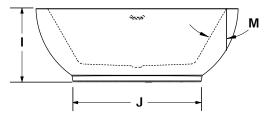
 OTHERS
 - Faucet must be freestanding or wall-mounted.

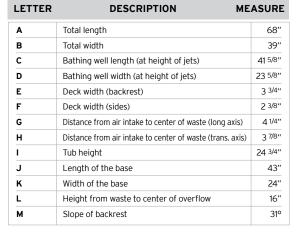
 - The turbine must be remotely installed.

 TOTAL PRICE
 \$

FREESTANDING INSTALLATION







AromaCloud position

Control position when factory-installed (Mia or Dot)

```
Heated backrest (TMU)
```

WarmTouchShell position

TECHNICAL SPECIFICATIONS

Hot water supply required	Should be 70% of water capacity of tub or greater.
Turbine	Access to the pump must be at least 18" X 22". Standard connection is 20 A. 120 V, 60 hz , dedicated line with a Ground-Fault Circuit Interrupter (GFCI). For any additional option , a second line is needed 15 A. 120 V, 60 hz , dedicated line with a GFCI.

Our products must be installed by certified professionals only and according to our Owner's Manual as well as federal, provincial/state and local building codes and regulations (www.bainultra.com/documentation/documentation).

230 lbs
550 W
600 W

WARRANTY

Controls-LED-Geysair*	5 years
Bath & turbine*	20 years

*Some restrictions apply | www.bainultra.com/warranty

The specifications shown indicate the outer edge dimension and the inside bathing capacity dimension measured at air jets' height. The manufacturer accepts a 1/4" [0.64 cm] variance. There are variations on each product and specifications are subject to change as we improve upon our product as required. The dimensions needed for site preparation and structure building will differ. BainUltra® assumes no responsibility for preparatory work done prior to the product being on site.



