

PRODUCT SHEET THALASSA 60 72" x 33" x 19"



THERMOMASSEUR® BATH	\$
TUB	\$

THERMOMASSEUR (TMU)		
Jets	46	
1 heated backrest	included	
Mia® Control	included	
Geysair®	included	
AromaCloud®	\$	
Illuzio Chromatherapy NEW	\$	

TUB (soaker)	
AromaCloud®	\$
Illuzio Chromatherapy NEW	\$
WarmTouchShell®	\$
DOT control	included with therapy

FEATURES			
Installation types		Drop-in & Alcov	e (3 walls)
No. of bathers	•	Armrests	2
US gallons	56	Grab bars (color match)	2
Imp. gallons	47		

OPTIONAL UPCHARGE	APPLICABLE		
COLOR			
Standard White Biscuit			
Optional Gray		\$	
CONTROL (TMU ONLY)			
MiaPlus®*		\$	
MiaMulti®		\$	
SKIRT	MULTIFIT	SJ-1	
Skirt	\$	\$	
Optional color	\$	\$	
CLEAR ACRYLIC GRAB	BARS		
With Chrome, Brass or Brushed nickel inserts		\$	
DRAIN & OVERFLOW		1	6″ X 35″
Chrome		\$	
White & Biscuit		\$	
Brass		\$	
Brushed nickel, Polished nickel & Oil-rubbed bronze		\$	
TILE FLANGE (specify rig	ht or left)		
Ordered with bath, uninstalled		\$	
Factory-installed		\$	
<u>NI</u> Z			

SPECIFY COLOR FOR THE CONTROL, WHITE OR BISCUIT.

* THE MIAPLUS CONTROL IS INCLUDED WHEN PURCHASING CHROMATHERAPY ON A TMU.



THALASSA 60 72" X 33" X 19"

ACCESSORIES (OPTIONAL)

OTHER

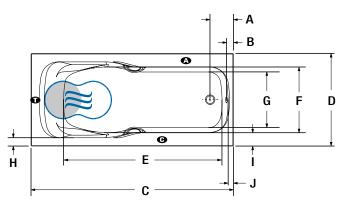
Optional tile flange (specify right or left).

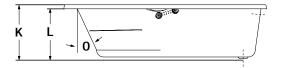
TOTAL PRICE

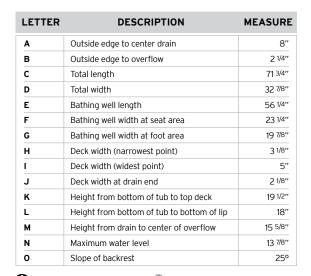
\$

DROP-IN/ALCOVE INSTALLATION

When tile flange is added, the AromaCloud will automatically be installed on the opposite side of the flange.





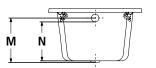


AromaCloud position

Control position when factory-installed (Mia or Dot) Heated backrest (TMU)

(WarmTouchShell position

Turbine position (TMU)





Hot water supply required	Should be 70% of water capacity of tub or greater.	
Turbine	Access to the pump must be at least 18" X 22". Standard connection is 20 A. 120 V, 60 hz , dedicated line with a Ground-Fault Circuit Interrupter (GFCI). For any additional option , a second line is needed 15 A. 120 V, 60 hz , dedicated line with a GFCI. Air vent necessary: 2" X 4" minimum	

Our products must be installed by certified professionals only and according to our Owner's Manual as well as federal, provincial/state and local building codes and regulations (www.bainultra.com/documentation/documentation).

The specifications shown indicate the outer edge dimension and the inside bathing capacity dimension measured at air jets' height. The manufacturer accepts a 1/4" (0.64 cm] variance. There are variations on each product and specifications are subject to change as we improve upon our product as required. The dimensions needed for site preparation and structure building will differ. BainUltra® assumes no responsibility for preparatory work done prior to the product being on site.

Approx. shipping weight	133 lbs
Turbine power	550 W
Air heater	600 W

WARRANTY

Controls-LED-Geysair*	5 years
Bath & turbine*	20 years

*Some restrictions apply | www.bainultra.com/warranty

