

THERMOMASSEUR® BATH	\$
THERMASENS® BATH	\$
TUB no therapy	\$

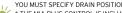
THERMOMASSEUR (TMU)		
Jets	36	
1 heated backrest	included	
Mia® Control	included	
Geysair®	included	
AromaCloud®*	\$	
Chromatherapy - 2 LED	\$	

THERMASENS (TMSU)		
AromaCloud®	included	
Chromatherapy - 2 LED	included	
WarmTouchShell®	included	
DOT control	included	

TUB no therapy
\$
\$
\$
included with therapy

FEATURES			
Installation		Al	cove (3 walls)
No. of bathers	*	Integrated tile flange.	included
US gallons	35		
Imp. gallons	29		

OPTIONAL UPCHARGE APPLICABLE		
COLOR		
Standard White Biscuit		
Optional Black Sandbar Gray	\$	
CONTROL (TMU ONLY)		
MiaMulti®	\$	
MiaPlus®* \$		
SKIRT (STANDARD 1 1/2" DECK ONLY)		
Multifit	\$	
Optional Color \$		
WASTE & OVERFLOW 16" X 35"		
Chrome	\$	
White, Biscuit \$		
Brass \$		
Brushed nickel, Polished nickel & Oil-rubbed bronze \$		



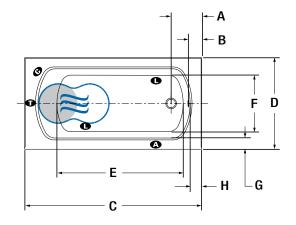
YOU MUST SPECIFY DRAIN POSITION. * THE MIA PLUS CONTROL IS INCLUDED WHEN PURCHASING CHROMATHERAPY ON A TMU.

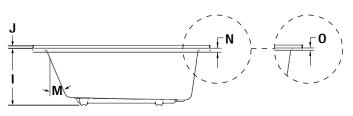


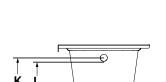
MERIDIAN TRIO 60" X 31" X 21"

ACCESSORIES (OPTIONAL) INTEGRATED TILE FLANGE OTHER Included (specify right or left). \$ TOTAL PRICE

ALCOVE INSTALLATION







LETTER	DESCRIPTION	MEASURE
Α	Outside edge to center drain	10 3/8"
В	Outside edge to overflow	4 1/2"
С	Total length	60"
D	Total width	31"
E	Bathing well length	42 3/4"
F	Bathing well width	19 5/16"
G	Deck width	3 1/4"
Н	Deck width at drain end	3 3/4"
ı	Height from bottom of tub to top deck	21"
J	Tile flange height	1"
K	Height from drain to center of overflow	14 5/8"
L	Maximum water level	13"
M	Slope of backrest	23°
N	Height from bottom of lip to top std deck	1 1/2"
0	Height from bottom of lip to top slim deck	1/2"

- Indicates turbine position (TMU)
- Indicates heated backrest (TMU)
- Indicates WarmTouchShell position (TMSU)
- Indicates LED light position
- Indicates control position when factory-installed

TECHNICAL SPECIFICATIONS		
Hot water supply required	Should be 70% of water capacity of tub or greater.	
Turbine	Access to the pump must be at least 18" X 22". Standard connection is 20 A. 120 V, 60 hz , dedicated line with a Ground-Fault Circuit Interrupter (GFCI). For any additional option , a second line is needed 15 A. 120 V, 60 hz , dedicated line with a GFCI. Air vent necessary: 2" X 4" minimum	

Our products must be installed by certified professionals only and according to our Owner's Manual as well as federal, provincial/state and local building codes and regulations (www.bainultra.com/documentation/documentation).

The specifications shown indicate the outer edge dimension and the inside bathing capacity dimension measured at air jets' height.
The manufacturer accepts a 1/4" [0.64 cm] variance. There are variations on each product and specifications are subject to
change as we improve upon our product as required. The dimensions needed for site preparation and structure building will differ.
BainUltra® assumes no responsibility for preparatory work done prior to the product being on site.

Approx. shipping weight	136 lbs
Turbine power	600 W
Air heater	700 W

WARRANTY	
Controls-LED-Geysair*	5 years
Bath & turbine*	20 years

^{*}Some restrictions apply | www.bainultra.com/warranty



