## MERIDIAN 6032

60" x 32" x 21"

Alcove - Left

Named after the meridians of our body—the paths along which our energy flows—the collection also brings to mind the meridian (or mid-point) of life with an invitation to relax and listen to your body and mind.



Drop-in	BMEDRI00T-XX	BMEDRI00N-XX
THERMOMASSEUR (TMU) Hydro-thermo massage • Air jet system		\$4,885
Jets		37
1 heated backrest		Included
MiaPlus® Control		Included
BU-Touch Control Applica	tion BUTOUCH	\$430
Geysair®		Included
AromaCloud®* BAROMAC		\$490
AromaFlow** BAROMAF	NEW	\$950
Illuzio Chromatherapy BC	HRO6	\$925

BMEDRIOLT-XX

BMEDRIOLN-XX

<b>TUB</b> Soaker	\$1,900
AromaCloud®* BAROMAC	\$490
AromaFlow** BAROMAF NEW	\$950
Illuzio Chromatherapy BCHRO6	\$925
WarmTouchShell® BWTS	\$1,125
DOT control	Included with therapy

FEATURES			
Installation type	Drop-in & Alcove (3 walls)		
No. of bathers	•		
US gallons	50	Integrated tile flange (specify right or left)	Included
Imp. gallons	41		
STANDARD COLOR			
White 01 Biscuit 02			Included

OPTIONS (UPCHARGE APPLICABLE)		
SKIRT	MULTIFIT BSMUL-XX	SJ-1 BSJ1-XX
White 01, Biscuit 02	\$600	\$715
WASTE & OVERFLOW	<b>16" x 35"</b> BOVER16-XX	INTE- GRATED** BOVERIN-XX
Chrome 07	\$260	\$235
White 01, Biscuit 02	\$290	\$235
Brushed Nickel 09, Polished Nickel 10	\$400	\$235
Oil-rubbed Bronze 11	\$400	N/A
Matte Black 19, Satin Brass 18	N/A	\$355
IF REQUIRED BY CONSTRUCTION CODE		
16" x 35" Cable driven brass waste & overflow kit BOVERBR		\$240



- \* The AromaCloud® is built into the deck (factory installed).

  \*\* Only when ordering an AromaFlow; an Integrated waste & overflow is mandatory (Upcharge). Specify the finish of the waste.

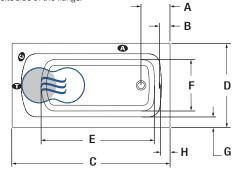


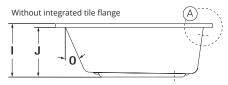


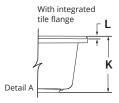
## **MERIDIAN** 6032

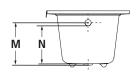
## INSTALLATION

(A) When tile flange is added, the AromaCloud® will automatically be installed on the opposite side of the flange.









LETTER	DESCRIPTION	MEASURE
Α	Outside edge to center drain	11"
В	Outside edge to overflow	4"
С	Total length	60"
D	Total width	32"
E	Bathing well length	43 5/8"
F	Bathing well width	19 5/8"
G	Deck width	4 1/4"
Н	Deck width at drain end	3 1/2"
I	Height from bottom of bath to top deck	20 1/2"
J	Height from bottom of bath to bottom of deck	19"
K	Height from bottom of bath to top of tile flange	21 1/2"
L	Tile flange height	1"
М	Height from bottom of drain to center of overflow	15 13/16"
N	Maximum water level (Waste & overflow 16" x 35") Maximum water level with AromaFlow	14 1/16" 13 15/16"
0	Slope of backrest	24°

⚠ AromaCloud® position

**●** Control position when factory-installed (Mia® or DOT)

Turbine position (TMU)

Indicates heated backrest (TMU)

Indicates WarmTouchShell® position (TUB)

Hot water supply required	The hot water supply should be 70% or more of the bath's total water capacity.	Cutting template	# 90000053
зарріў гецапеа	Access to the pump must be at least 18" x 22". <b>Standard connection is 20 A. 120 V, 60 Hz</b> , dedicated line with a Ground-Fault Circuit Interrupter (GFCI). <b>For any additional option, a second line is</b>	Approx. shipping weight	100 lb
Turbine		Turbine power	550 W
	needed 15 A. 120 V, 60 Hz, dedicated line with a GFCI. Air vent necessary: 2" x 4" minimum.	Air heater	600 W
Others	The Geysair® is located on the same side as the heated backrest. It must NOT be relocated.  It must be connected to the hot water supply and be accessible (provide access).	WARRANTY	
<ul> <li>There is a height difference for the integrated tile flange (see Detail A).</li> <li>The water level will be lower when an AromaFlow is installed.</li> </ul>		Controls-LED-Geysair*	5 years
Our products must be installed by certified professionals only and according to our Owner's Manual as well as federal,		Bath & turbine*	20 years
	be installed by certified professionals only and according to our Owner's Manual as well as federal, d local building codes and regulations (www.bainultra.com/dealers/dealer-documentation-and-catalog).	* Some restrictions apply   www.bainuli	

The specifications shown indicate the outer edge dimension and the inside bathing capacity dimension measured at air jets' height. The manufacturer accepts a 1/4" [0.64 cm] variance. There are variations on each product and specifications are subject to change as we improve upon our product as required. The dimensions needed for site preparation and structure building will differ. BainUltra® assumes no responsibility for preparatory work done prior to the product being on site.