NOKORI 6331 63" x 31" x 24" (FREESTANDING)

Nokori's sleek and delicate lines inspire peace and calm-offering an authentic invitation to unwind.

PRODUCT NO.

MODEL	тми	TUB	
Freestanding	BNOLRF00T-XX	BNOLRF00N-XX	
THERMOMASSEUR (TMU) Hydro-thermo massage • Air jet system		\$10,160	
Jets		40	
1 heated backrest		Included	
MiaPlus [®] Control* (not installed)		Included	
BU-Touch Control Application BUTOUCH		\$430	
Geysair®		Included	
AromaCloud®		N/A	
AromaFlow**** BAROMAF NEW		\$950	
Illuzio Chromatherapy BCHRO6		\$925	

TUB Soaker	\$7,840
AromaCloud®	N/A
AromaFlow**** BAROMAF NEW	\$950
Illuzio Chromatherapy BCHRO6	\$925
WarmTouchShell® BWTS	\$1,125
DOT control (not installed)	Included with therapy

FEATURES				
Installation type		Freestanding		
No. of bathers	•	Imp. gallons		56
US gallons	68	Brass waste kit		Included
INTEGRATED WASTE & OVERFLOW BOVERINI-XX				
White 01, Chrome 07, Brushed Nickel 09, Polished Nickel 10, Matte White with UltraVelour finish 32		Installed & Included		
STANDARD COLOR				
White 01				Included

OPTIONS (UPCHARGE APPLICABLE)		
FINISH		
UltraVelour Matte Finish (white only) BVEL2	\$850	
UNIVERSAL ARMRESTS BGBGU-XX		
White 01	\$750	
TILE FLANGE (specify position)		
Ordered with bath (not installed) BTILEN	\$79	
Factory-installed. Right BTILER, Left BTILEL, Front BTILEF, Back BTILEB, Special installation BTILEO	\$155	
INTEGRATED WASTE & OVERFLOW BOVERINI-XX		
Matte Black 19, Satin Brass 18	\$120	
AIR INTAKE** & ISLAND TUB DRAIN™***		
Air intake & Island Tub Drain™ BAIRISLD	\$350	
Island Tub Drain [™] BISLDD	\$260	
Cast Iron Island Tub Drain [™] BISLDDCI	\$310	
Air intake BAIRINT	\$120	
Air intake installation	\$285 net	
IF REQUIRED BY CONSTRUCTION CODE		
Brass waste & overflow kit BDRCOB	\$240	


 ✓ Don't forget that this bath is available in White only. If turbine is installed under the bath, please follow the installation instructions specified in the Nokori Installation Manual.
 * For TMU, control must be wall-mounted. Faucets must be freestanding or wall-mounted.
 *** Air Intake is required if turbine is installed under the bath.
 *** An Island Tub Drain™ is required when there is no access under

- the bath. **** When ordering an AromaFlow, an Integrated waste & overflow
- is mandatory (Upcharge). Specify the finish of the waste.



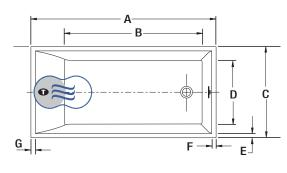


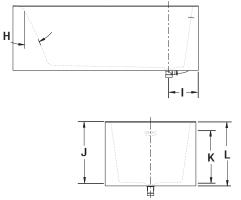




NOKORI 6331 (FREESTANDING)

INSTALLATION





LETTER	DESCRIPTION	MEASURE
Α	Total length	63"
в	Bathing well length	47 1/4"
с	Total width	31"
D	Bathing well width	22 1/4"
E	Deck width	1 7/8"
F	Deck width at drain end	2"
G	Deck width at backrest	1 1/2"
н	Slope of backrest	24°
I	Outside edge to center of drain	10"
J	Height from bottom of drain to top of deck	20 7/8"
к	Maximum water level Maximum water level with AromaFlow	17" 16 1/2"
L	Total height	24"

Turbine position (TMU)

Indicates heated backrest (TMU)

(indicates WarmTouchShell® position (TUB)

TECHNICAL SPECIFICATIONS

Hot water supply required	The hot water supply should be 70% or more of the bath's total water capacity.	Approx. shipping weight	260 lb
Supply required	Access to the pump must be at least 18" x 22". Standard connection is 20 A. 120 V, 60 Hz, dedicated	Turbine power	550 W
Turbine	line with a Ground-Fault Circuit Interrupter (GFCI). For any additional option, a second line is	Air heater	600 W
	needed 15 A. 120 V, 60 Hz, dedicated line with a GFCI. Air vent necessary: 8 sq. in. minimum.	WARRANTY	
Others	 The Geysair® is located on the same side as the heated backrest. It must NOT be relocated. It must be connected to the hot water supply and be accessible (provide access). Faucet must be freestanding or wall-mounted. Controls cannot be installed on the bath. The turbine should be remotely installed. The turbine can also be installed under the bath. Please refer to the Nokori Installation Instructions. The water level will be lower when an AromaFlow is installed. 	Controls-LED-Geysair*	5 years
		Bath & turbine*	20 years
		* Some restrictions apply www.bainultra.co	om/warranty
Our products must	be installed by certified professionals only and according to our Owner's Manual as well as federal,		

provincial/state and local building codes and regulations (www.bainultra.com/dealers/dealer-documentation-and-catalog).

The specifications shown indicate the outer edge dimension and the inside bathing capacity dimension measured at air jets' height. The manufacturer accepts a 1/4" [0.64 cm] variance. There are variations on each product and specifications are subject to change as we improve upon our product as required. The dimensions needed for site preparation and structure building will differ. BainUltra* assumes no responsibility for preparatory work done prior to the product being on site.