
## THALASSA 60

72" x 33" x 19"

Thalassa means "the sea," where all states of being co-mingle.



BTHRRB00N-XX

THERMOMASSEUR (TMU) Hydro-thermo massage • Air jet system	\$
Jets	46
1 heated backrest	Included
Mia® Control	Included
BU-Touch Control Application BUTOUCH	\$
Geysair®	Included
AromaCloud®* BAROMAC	\$
Illuzio Chromatherapy BCHRO6	\$

BTHRRB00T-XX

<b>TUB</b> Soaker	\$
AromaCloud®* BAROMAC	\$
Illuzio Chromatherapy BCHRO6	\$
WarmTouchShell® BWTS	\$
DOT control	Included with therapy


FEATURES					
Installation type		Drop-in & Alcove (3 walls)			
No. of bathers		*	Armrests		2
US gallons		56	Grab bars (color match)		2
Imp. gallons		47			
STANDARD COLOR					
White 01 Biso	cuit 02				Included

OPTIONS (UPCHARGE APPLICABLE)				
WASTE & OVERFLOW 16" x 35" BOVER16-XX				
Chrome 07		\$		
White 01, Biscuit 02		\$		
Brushed Nickel 09, Polished Nickel 10, Oil-rubbed Bronze 11		\$		
CONTROL (TMU only)				
MiaPlus®*** BMIAP1-XX		\$		
SKIRT	MULTIFIT BSMUL-XX	SJ-1 BSJ1-XX		
White 01, Biscuit 02	\$	\$		
CLEAR ACRYLIC GRAB BARS BGBG10-XX				
With Chrome 07 or Brushed Nickel 09 inserts		\$		
TILE FLANGE (specify right or left)				
Ordered with bath (not installed) BTILEN		\$		
Factory-installed. Right BTILER, Left BTILEL, Special installation BTILEO		\$		
IF REQUIRED BY CONSTRUCTION CODE				
16" x 35" Cable driven brass waste & overflow kit BOVERBR-XX		\$		



- \* The AromaCloud® is built into the deck (factory installed).
  \*\* The MiaPlus® Control is Included when purchasing Chromatherapy on a TMU.

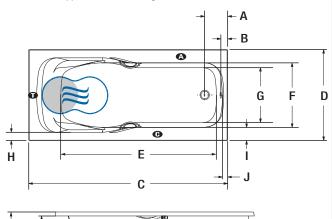
TOTAL PRICE

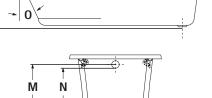




## INSTALLATION

(A) When tile flange is added, the AromaCloud® will automatically be installed on the opposite side of the flange.





LETTER	DESCRIPTION	MEASURE
Α	Outside edge to center drain	8"
В	Outside edge to overflow	2 1/4"
С	Total length	71 3/4"
D	Total width	32 7/8"
E	Bathing well length	56 1/4"
F	Bathing well width at seat area	23 1/4"
G	Bathing well width at center zone	19 7/8"
н	Deck width (narrowest point)	3 1/8"
I	Deck width (widest point)	5"
J	Deck width at drain end	2 1/8"
K	Height from bottom of bath to top deck	19 1/2"
L	Height from bottom of bath to bottom of deck	18"
М	Height from drain to center of overflow	15 5/8"
N	Maximum water level	13 7/8"
0	Slope of backrest	25°

⚠ AromaCloud® position

**❸** Control position when factory-installed (Mia® or DOT)

Turbine position (TMU)

Indicates heated backrest (TMU)

Indicates WarmTouchShell® position (TUB)

TECHNICAL SP	ECIFICATIONS			
Hot water supply required	Should be 70% of water capacity of TUB or greater.	Approx. shipping weight	133 lbs	
supply required	Access to the pump must be at least 18" x 22". <b>Standard connection is 20 A. 120 V, 60 hz</b> , dedicated	Turbine power	550 W	
Turbine line with a Ground-Fault C	line with a Ground-Fault Circuit Interrupter (GFCI). For any additional option, a second line is	Air heater	600 W	
	needed 15 A. 120 V, 60 hz, dedicated line with a GFCI. Air vent necessary: 2" x 4" minimum.	WARRANTY		
Others	<ul> <li>The GEYSAIR must always be accessible and connected to the hot water supply (provide access).</li> <li>Optional tile flange (specify right or left).</li> </ul>	Controls-LED-Geysair*	5 years	
Our products must be installed by certified professionals only and according to our Owner's Manual as well as federal, provincial/state and local building codes and regulations (www.bainultra.com/documentation/documentation).		Bath & turbine*	20 years	
		* Some restrictions apply   www.bainultra	a.com/warranty	





The specifications shown indicate the outer edge dimension and the inside bathing capacity dimension measured at air jets' height. The manufacturer accepts a 1/4" [0.64 cm] variance. There are variations on each product and specifications are subject to change as we improve upon our product as required. The dimensions needed for site preparation and structure building will differ. BainUltra® assumes no responsibility for preparatory work done prior to the product being on site.