
THALASSA SENSATION

54" x 54" x 20"

Thalassa means "the sea," where all states of being co-mingle.



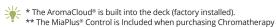
MODEL	тми	TUB	
	BTHACD00T-XX	BTHACD00N-XX	

THERMOMASSEUR (TMU) Hydro-thermo massage • Air jet system	\$5,100
Jets	40
1 heated backrest & headrest	Included
Mia® Control	Included
BU-Touch Control Application BUTOUCH	\$430
Geysair®	Included
AromaCloud®* BAROMAC	\$490
AromaFlow*** BAROMAF NEW	\$950
Illuzio Chromatherapy BCHRO6	\$925
2 nd heated backrest (WTS-1 zone) BSHB	\$1,125

TUB Soaker	\$2,380		
AromaCloud®* BAROMAC	\$490		
AromaFlow*** BAROMAF NEW	\$950		
Illuzio Chromatherapy BCHRO6	\$925		
WarmTouchShell® BWTS	\$1,125		
DOT control	Included with therapy		
2 nd WarmTouchShell® BWTS2	\$370		

FEATURES				
Installation type		Drop-in & Corner		
No. of bathers	**	Imp. gallons		46
US gallons	55	Grab bars (color match)		1
STANDARD COLOR				
White 01 Biscuit 02				Included

OPTIONS (UPCHARGE APPLICABLE)		
CONTROL (TMU only)		
MiaPlus®** BMIAP1-XX		\$285
SKIRT SJ-3 SE BSJ3-XX		
White 01, Biscuit 02		\$1,310
CLEAR ACRYLIC GRAB BARS BGBG10-XX		
With Chrome 07 or Brushed Nickel 09 inserts		\$60
TILE FLANGE		
Ordered with bath (not installed) BTILEN		\$79
Factory-installed. Front BTILEF. Special installation BTILEO		\$155
WASTE & OVERFLOW	16" x 35" BOVER16-XX	INTE- GRATED** BOVERIN-XX
Chrome 07	\$260	\$235
White 01, Biscuit 02	\$290	\$235
Brushed Nickel 09, Polished Nickel 10	\$400	\$235
Oil-rubbed Bronze 11	\$400	N/A
Matte Black 19, Satin Brass 18	N/A	\$355
IF REQUIRED BY CONSTRUCTION CODE		
16" x 35" Cable driven brass waste & overflow kit BOVERBR		\$240



and/or a 2nd heated backrest on a TMU.

*** Only when ordering an AromaFlow, an Integrated waste & overflow is mandatory (Upcharge). Specify the finish of the waste.





MEASURE 10 1/2"

5 1/2"

58 7/8"

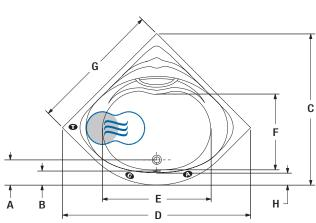
75 7/8"

28 7/8"
53 7/8"
5 1/4"
22 1/4"
20 1/4"
18 3/4"

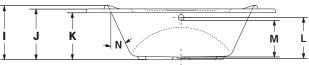
13 3/4" 21°

44"

INSTALLATION



	o o
G	Sidewall length
н	Deck width (widest point)
ı	Total height to raised headrest
J	Height from bottom of bath to top deck
K	Height from bottom of bath to bottom of deck
L	Height from bottom of drain to center of overflo
М	Maximum water level (Waste & overflow 16" x 35") Maximum water level with AromaFlow
N	Slope of backrests
A Aror	maCloud® position
_	trol position when factory-installed (Mia® or DOT)
~	· · · · · · · · · · · · · · · · · · ·



Turbine position (TMU)

LETTER

Α

В

c

D

Ε

DESCRIPTION

Total length

Total width

Bathing well length

Bathing well width

Outside edge to center drain

Outside edge to overflow

- Indicates heated backrest (TMU)
- Indicates WarmTouchShell® position (TUB)

TECHNICAL SP	ECIFICATIONS		
Hot water supply required	The hot water supply should be 70% or more of the bath's total water capacity.	Cutting template	# 90000014
supply required	Access to the pump must be at least 18" x 22". Standard connection is 20 A. 120 V, 60 Hz , dedicated	Approx. shipping weight	135 lb
Turbine line with a Ground-Fault Circuit Interrupte	line with a Ground-Fault Circuit Interrupter (GFCI). For any additional option, a second line is	Turbine power	550 W
	needed 15 A. 120 V, 60 Hz, dedicated line with a GFCI. Air vent necessary: 2" x 4" minimum.	Air heater	600 W
Others It must be connected to the hot water s - Optional tile flange.	 The Geysair® is located on the same side as the heated backrest. It must NOT be relocated. It must be connected to the hot water supply and be accessible (provide access). 	WARRANTY	
	- Optional tile flange. - The water level will be lower when an AromaFlow is installed.	Controls-LED-Geysair*	5 years
Our products must be installed by certified professionals only and according to our Owner's Manual as well as federal, provincial/state and local building codes and regulations (www.bainultra.com/dealers/dealer-documentation-and-catalog).		Bath & turbine*	20 years
		* Some restrictions apply www.bainultra.com/warranty	

The specifications shown indicate the outer edge dimension and the inside bathing capacity dimension measured at air jets' height. The manufacturer accepts a 1/4" [0.64 cm] variance. There are variations on each product and specifications are subject to change as we improve upon our product as required. The dimensions needed for site preparation and structure building will differ. BainUltra® assumes no responsibility for preparatory work done prior to the product being on site.