PRODUCT SHEET

MONARCH 6938C

Monarch is a refined collection of therapeutic baths with distinctive Quartz deck surfaces, for a look that's noble and pure.

PRODUCT NO.

PRODUCTINO.				
DESCRIPTION	TN	ΛU	TUB	
Standard (S)*	BMOYF	D00T-XX	BMOYFD00N-XX	
Grand Luxury (GL)*	BMLYF	D00T-XX	X BMLYFD00N-X	
THERMOMASSEUR (TH Hydro-thermo massage • Air jet		\$	GL \$	
Jets	Jets			42
1 heated backrest			Included	
MiaPlus [®] Control (not installed)			Included	
BU-Touch Control Applic	ation BUTOU	CH NEW	\$	
Geysair [®]				Included
AromaCloud®				N/A
Illuzio Chromatherapy Bo	CHRO6		\$	
2 nd heated backrest (WTS-	1 zone) BSHB		\$	
TUB Soaker	S	\$	GL \$	
AromaCloud®				N/A
Illuzio Chromatherapy Bo	CHRO6		\$	
WarmTouchShell [®] BWTS		\$		
DOT control		Included with therapy		
2 nd WarmTouchShell® BWTS2		\$		
FEATURES				
Installation type				Drop-in
No. of bathers	**	Imp. gallo	ns	42
US gallons	50			
INTEGRATED WASTE 8	OVERFLO		xx	
White 01, Chrome 07, Bru	ushed Nickel	09, Polished	Nickel 10	Inst. & Incl.
STANDARD COLOR (in	ner shell)			
White 01				Included
QUARTZ DECK COLOR	1	BC	S* MO6938C-XX	GL* BDML6938C-XX
Grey Noka 22 Expo 21	Jet Black 23	Lagos Blue 24	Included	Included

OPTIONS (UPCHARGE APPLICABLE) S* GL* BDMO6938C-XX BDML6938C-XX QUARTZ DECK COLOR \$ \$ Quasar Light 25 \$ \$ Piatra Bianco Woodlands Grey 26 Drift 31 30 \$ \$ Statuario Maximus 29 FINISH (inner shell) UltraVelour Matte Finish (White only) BVEL \$ INTEGRATED WASTE & OVERFLOW BOVERINI-XX \$ Matte Black 19, Black Chrome 12, Satin Brass 18 WASTE & OVERFLOW 16" x 35" BOVER16-XX Chrome 07 \$ \$ White 01 Brushed Nickel 09, Polished Nickel 10, Oil-rubbed Bronze 11 \$ IF REQUIRED BY CONSTRUCTION CODE Brass waste & overflow kit** BDRCOB \$ Brass waste kit** BDRCB \$ 16" x 35" Cable driven brass waste & overflow kit BOVERBR-XX \$

 Don't forget that this model is available in White only with choice of quartz deck color. Don't forget to specify the finish of the integrated waste & overflow.
 * Standard: Quartz deck with seam. Grand Luxury: one piece Quartz deck.

** When ordered with integrated waste & overflow.

TOTAL PRICE

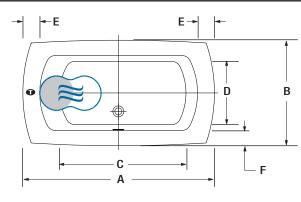
BainUltra

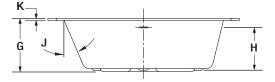
\$

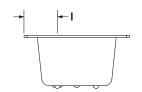


MONARCH 6938C CURVED DECK – ALL SIDES

INSTALLATION







	-		4
the second secon	•	and the second sec	
Statuario Maximus quartz deck			

LETTER	DESCRIPTION	MEASURE
Α	Total length	69"
В	Total width	38″
с	Bathing well length (at height of jets)	46 1/8"
D	Bathing well width (at height of jets)	23 1/4"
E	Deck width (edges)	6 1/4"
F	Deck width (sides)	5 5/8"
G	Bath height	19 5/8″
н	Height from drain to center of overflow	14 3/4"
I.	Outside edge to center drain	12 3/8″
J	Slope of backrests	23°
к	Quartz deck height	3/4″

Turbine position (TMU)

Indicates heated backrest (TMU)

(
implicates WarmTouchShell® position (TUB)

TECHNICAL SP	ECIFICATIONS		
Hot water supply required	Should be 70% of water capacity of TUB or greater.	Approx. shipping weight	262 lbs
supply required	Access to the many mark has the state of 40% are alread as more strends in 20.4.400 M, colors to distance of	Turbine power	550 W
Turbine	Access to the pump must be at least 18" x 22". Standard connection is 20 A. 120 V, 60 hz, dedicated line with a Ground-Fault Circuit Interrupter (GFCI). For any additional option, a second line is needed 15 A. 120 V, 60 hz, dedicated line with a GFCI.	Air heater	600 W
		WARRANTY	
Others	 The GEYSAIR must always be accessible and connected to the hot water supply (provide access). Control cannot be installed on the Quartz deck. 	Controls-LED-Geysair*	5 years
Our products must be installed by certified professionals only and according to our Monarch Installation Manual as well as federal, provincial/state and local building codes and regulations (www.bainultra.com/documentation/documentation).		Quartz deck*	15 years
		Bath & turbine*	20 years

* Some restrictions apply | www.bainultra.com/warranty



The specifications shown indicate the outer edge dimension and the inside bathing capacity dimension measured at air jets' height. The manufacturer accepts a 1/4" [0.64 cm] variance. There are variations on each product and specifications are subject to change as we improve upon our product as required. The dimensions needed for site preparation and structure building will differ. BainUltra[®] assumes no responsibility for preparatory work done prior to the product being on site.