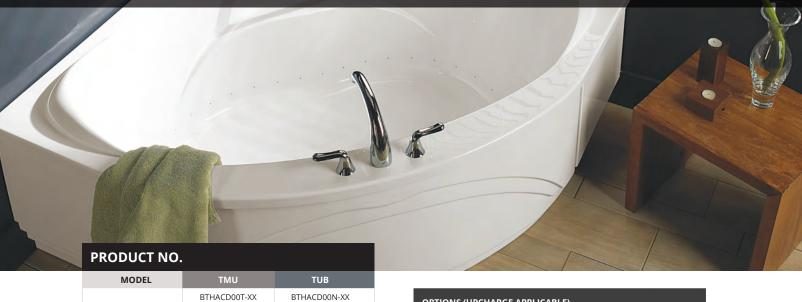
## SENSATION

54" x 54" x 20"

Thalassa means "the sea," where all states of being co-mingle.



THERMOMASSEUR (TMU) Hydro-thermo massage • Air jet system	\$
Jets	40
1 heated backrest & headrest	Included
Mia® Control	Included
BU-Touch Control Application BUTOUCH <b>NEW</b>	\$
Geysair®	Included
AromaCloud®* BAROMAC	\$
Illuzio Chromatherapy BCHRO6	\$
2 <sup>nd</sup> heated backrest (WTS-1 zone) BSHB	\$

<b>TUB</b> Soaker	\$
AromaCloud®* BAROMAC	\$
Illuzio Chromatherapy BCHRO6	\$
WarmTouchShell® BWTS	\$
DOT control	Included with therapy
2 <sup>nd</sup> WarmTouchShell® BWTS2	\$

FEATURES				
Installation type		Drop-in & Corner		
No. of bathers	**	Imp. gallons		46
US gallons	55	Grab bars (color match)		1
STANDARD COLOR				
White 01 Biscuit 02				Included

OPTIONS (UPCHARGE APPLICABLE)	
WASTE & OVERFLOW 16" x 35" BOVER16-XX	
Chrome 07	\$
White 01, Biscuit 02	\$
Brushed Nickel 09, Polished Nickel 10, Oil-rubbed Bronze 11	\$
CONTROL (TMU only)	
MiaPlus®** BMIAP1-XX	\$
SKIRT SJ-3 SE BSJ3-XX	
White 01, Biscuit 02	\$
CLEAR ACRYLIC GRAB BARS BGBG10-XX	
With Chrome 07 or Brushed Nickel 09 inserts	\$
TILE FLANGE	
Ordered with bath (not installed) BTILEN	\$
Factory-installed. Front BTILEF. Special installation BTILEO	\$
IF REQUIRED BY CONSTRUCTION CODE	
16" x 35" Cable driven brass waste & overflow kit BOVERBR-XX	\$

\* The AromaCloud® is built into the deck (factory installed).

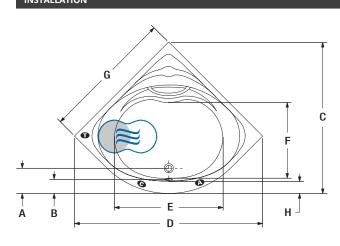
\*\* The MiaPlus® Control is Included when purchasing Chromatherapy
and/or a 2<sup>nd</sup> heated backrest on a TMU.

TOTAL PRICE






## INSTALLATION

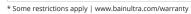


LETTER	DESCRIPTION	MEASURE
Α	Outside edge to center drain	10 1/2"
В	Outside edge to overflow	5 1/2"
С	Total length	58 7/8"
D	Total width	75 7/8"
E	Bathing well length	44"
F	Bathing well width	28 7/8"
G	Sidewall length	53 7/8"
н	Deck width (widest point)	5 1/4"
ı	Total height to raised headrest	22 1/4"
J	Height from bottom of bath to top deck	20 1/4"
K	Height from bottom of bath to bottom of lip	18 3/4"
L	Height from drain to center of overflow	15 3/4"
М	Maximum water level	14"
N	Slope of backrests	21°



- ♠ AromaCloud<sup>®</sup> position
- **●** Control position when factory-installed (Mia® or DOT)
- Turbine position (TMU)
- Indicates heated backrest (TMU)
- Indicates WarmTouchShell® position (TUB)

TECHNICAL SP	PECIFICATIONS		
Hot water supply required	Should be 70% of water capacity of TUB or greater.	Cutting template	# 90000014
supply required	Access to the pump must be at least 18" x 22". <b>Standard connection is 20 A. 120 V, 60 hz</b> , dedicated	Approx. shipping weight	135 lbs
Turbine	line with a Ground-Fault Circuit Interrupter (GFCI). For any additional option, a second line is	Turbine power	550 W
	needed 15 A. 120 V, 60 hz, dedicated line with a GFCI. Air vent necessary: 2" x 4" minimum.	Air heater	600 W
Others	<ul> <li>The GEYSAIR must always be accessible and connected to the hot water supply (provide access).</li> <li>Optional tile flange.</li> </ul>	WARRANTY	
Our products must be installed by certified professionals only and according to our Owner's Manual as well as federal,		Controls-LED-Geysair*	5 years
provincial/state and local building codes and regulations (www.bainultra.com/documentation/documentation).	Bath & turbine*	20 years	







The specifications shown indicate the outer edge dimension and the inside bathing capacity dimension measured at air jets' height. The manufacturer accepts a 1/4" [0.64 cm] variance. There are variations on each product and specifications are subject to change as we improve upon our product as required. The dimensions needed for site preparation and structure building will differ. BainUltra® assumes no responsibility for preparatory work done prior to the product being on site.