PRODUCT SHEET ORIGAMI OVAL 7242 ORIGINAL SERIES 72" X 42" X 22"



White

*

Optionals

THERMOMASSEUR® BATH	\$
THERMASENS [®] BATH	\$
SOAKER BATH	\$

THERMOMASSEUR (TMU)	
Jets	40
1 heated backrest	included
MiaPlus® Control	included
Geysair™	\$
AromaCloud®	\$
Chromatherapy - LED	\$

THERMASENS (TMSU)	
AromaCloud®	included
Chromatherapy - LED	included
WarmTouchShell®	included
2 DOT controls (standard location)	included
2 nd WarmTouchShell	\$

FEATURES INCLUDED			
Installation type		"Drop-in Slim Deck & 2 & Undermount 2	
No. of bathers	11	Imp. gallons	52
US gallons	62		

OPTIONAL UPCHARGE APPLICABLE COLORS Standards Biscuit Almond Bone \$

Black Mexican Cashmere Sandbar Gray	
FINISH	
UltraVelour Matte Finish (White Only)*	\$
CONTROL (TMU ONLY)	
MiaMulti®	\$
DRAIN & OVERFLOW	16″ X 35″
Chrome	\$
White, Biscuit & Bone	\$
Brass	\$
Brushed nickel, Polished nickel & Oil-rubbed bronze	\$

DON'T FORGET TO INDICATE THE CHOSEN DECK HEIGHT (2" OR 5"). * ULTRAVELOUR MATTE FINISH IS AVAILABLE AT NO CHARGE UNTIL FEBRUARY 1st, 2017.



1 800 463.2187 🔮 info@bainultra.com

From 8 a.m. to 8 p.m. Monday to Thursday (EST) From 8 a.m. to 5 p.m. on Friday (EST)

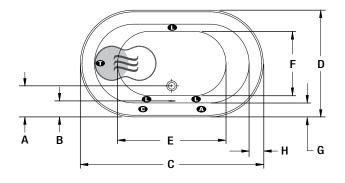
ORIGAMI OVAL 7242 ORIGINAL SERIES 72" X 42" X 22"

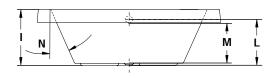
ACCESSORIES (OPTIONAL)

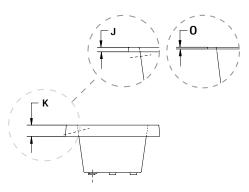
CUTTING TEMPLATE

90000035

\$







LETTER	DESCRIPTION	MEASURE
Α	Outside edge to center drain	12 1/4''
в	Outside edge to overflow	5 1/2''
С	Total length (with 2" deck height) Total length (with 5" deck height)	72'' 72 1/2''
D	Total width (with 2'' deck height) Total width (with 5'' deck height)	41 ^{1/2} " 42"
E	Bathing well length	45 1/8"
F	Bathing well width	26 7/8''
G	Deck width at drain end	5 1/4''
н	Deck width	5 1/2''
I	Height from bottom of tub to top deck	22"
J	Height from bottom of lip to top deck	2"
к	Height from bottom of lip to top deck	5 1/8"
L	Height from drain to center of overflow	16 3/4''
м	Maximum water level	15 5/8"
N	Slope of backrest	24º
0	Height from bottom of lip to top deck	1/2''

Indicates turbine position (TMU)
Indicates heated backrest (TMU)

Indicates LED light position

(≅)Indicates WarmTouchShell position (TMSU)

Indicates control position when factory-installed

Indicates AromaCloud position

TECHNICAL SPECIFICATIONS

Hot water supply required	Should be 70% of water capacity of tub or greater.
Turbine	Access to the pump must be at least 18" X 22". Standard connection is 15 A. 120 V, 60 hz, dedicated line with a Ground-Fault Circuit Interrupter (GFCI). With Geysair, upgrade to 20 A. 120 V, 60 hz, dedicated line GFCI is needed. For any additional option with the Geysair, a second line is needed 15 A. 120 V, 60 hz, dedicated line with a GFCI. Air vent necessary: 2" X 4" minimum.

Our products must be installed by certified professionals only and according to our Owner's Manual as well as federal, provincial/state and local building codes and regulations (www.bainultra.com/documentations).

The specifications shown indicate the outer edge dimension and the inside bathing capacity dimension measured at air jets' height. The manufacturer accepts a 1/4" [0.64 cm] variance. There are variations on each product and specifications are subject to change as we improve upon our product as required. The dimensions needed for site preparation and structure building will differ. BainUltra[®] assumes no responsibility for preparatory work done prior to the product being on site.

Approx. shipping weight	140 lbs
Turbine power	600 W
Air heater	700 W

WARRANTY

Controls-LED-Geysair*	5 years
Bath & turbine*	20 years

*Some restrictions apply | www.bainultra.com/warranty

